

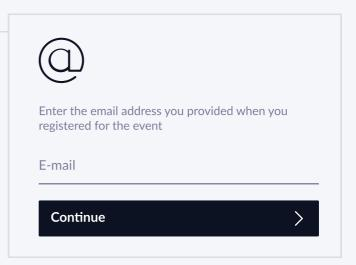
Attendee / Delegate **Event Networking Guide**

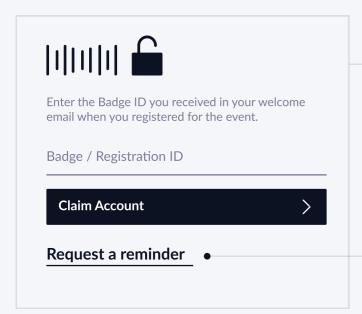
Accessing your Account

All you need to access your account is for your email address to be registered with the event, besides that, just follow the steps below.

Enter your Email

This <u>needs</u> to be the email that you registered with for the Event. If your email is not registered, contact the organiser or support@grip.events





Enter your Badge / Registration ID

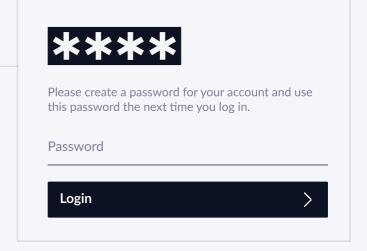
As part of registring for the Event you'll have received a unique Registration or Badge ID enter it to claim your account.

If you have set-up your password previously, please reset your password by clicking "email me my password reset link" in the login page

Requesting a Reminder will send you an email with your ID (check your spam folder)!

Create a Password

You'll use this password moving forward to access your account on Grip. You can always reset it in case you forget it.





Networking

Connections and Meetings are a core element of a successfull event experience. We've made this as easy as possible distilling it down to just 4 simple steps to get a calendar full of meetings:

Request

Get recommendations, search and scroll throught lists to request meetings for a time and date that works for you.

Accept

Receive incoming meeting requests via notifications or in your email and accept them to have them synced to your personal calendar.

Join

Virtual Meetings can be joined 5 minutes before the scheduled start time. You can join the meeting from your email or the platform by clicking:



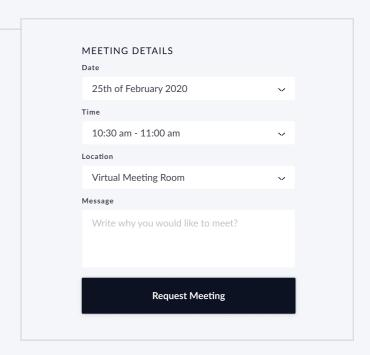
Rate

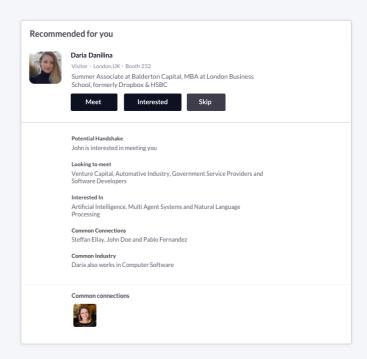
Give anonymous feedback on your meeting with "Good", "Bad" or "Didn't Happen" and give a reason for your rating to qualify your post-event follow-ups.

PRO TIP

To get the best recommendations of people to meet and increase the chances that people accept your meetings one element is absolutely crucial: complete your profile!

Add a profile image, fill out your summary and select your preferences in the event-specific questions.





Besides being able to request meetings, mark people with "interested" or "skip". If someone is also interested in you, chat with them and grow your network!

